		8	7 6		5	¥	2
D -	ITEM	PART NO.	DESCRIPTION	QTY.	WEIGHT	NOTE NO.	~
	1	CR3060	Wood Crate 42 x 26 x 13 ID	1	29.64 LBS		B
	2	MTC30653060401	3060 4 Sector Ringmount Weldment	4	47.27 LBS		
	3	RK01	KICKER STANDOFF WELDMENT	4	12.54 LBS		
	4	RK02	CONNECTION BRACKET	8	1.21 LBS		
	5	RK60	KICKER ARM SUPPORT TUBE 5'	4	26.75 LBS		
	6	DCP10	SMALL CLAMP HALF	8	2.21 LBS		
	7	MTC323704	Clamp Bar	8	2.37 LBS		
	8	MT38440	3/4" X 40" GALV THREADED ROD GRADE B7	8	4.98 LBS		
	9	MT-381-8	5/8" X 8" GALV THREADED ROD	8	0.69 LBS	1	
	10	GWL-06	3/4" GALV LOCK WASHER	16	0.04 LBS	1	
	11	GN-06	3/4" GALV HEX NUT	16	0.15 LBS	1	
	12	GWF-05	5/8" GALV FLAT WASHER	18	0.06 LBS	1	
	13	GWL-05	5/8" GALV LOCK WASHER	18	0.03 LBS	1	
-	14	GN-05	5/8" GALV HEX NUT	18	0.08 LBS	1	
	15	GB-0520A	5/8" X 2" GALV BOLT KIT (A325)	18	0.26 LBS	1	~
	16	GB-0550A	5/8" X 5" GALV BOLT KIT (A325)	10	0.52 LBS	1	B
С	17	DOCUMENT RECORD	INSERT DRAWING RK-60-4L INTO CRATE	1	-		

NOTES:

8

В

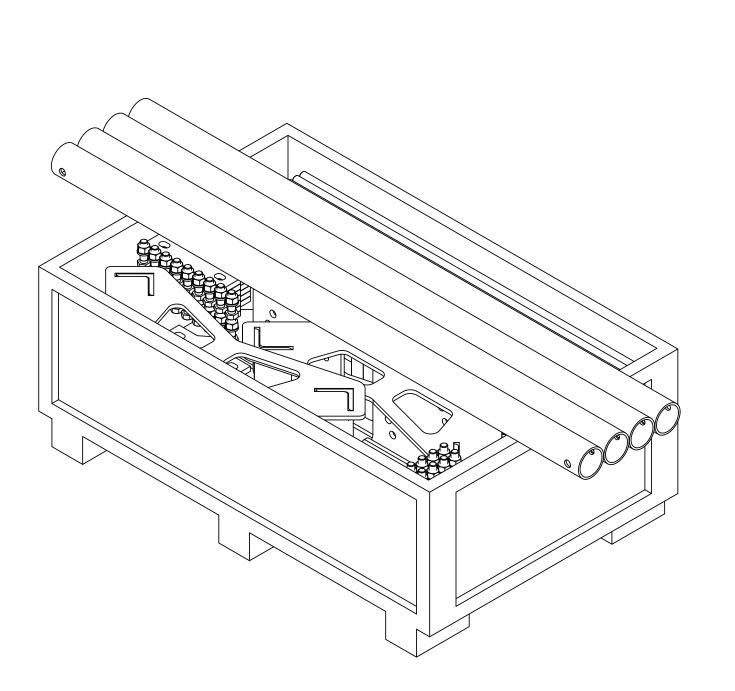
А

PLACE LOOSE HARDWARE INTO POLYBAGS AS NEEDED.
CUSTOMER ASSEMBLY SHEETS 2-3.
UP TO 5% EXTRA HARDWARE INCLUDED.

6

7

These drawings and specifications are the proprietary property of CommScope Inc. and may be used only for the specific purpose authorized in writing by CommScope Inc.	drawn by: MSM	sheet: 1 of 3	PART NUMBER: RK-60-4L	ŀ
ALL DIMENSIONS ARE IN INCHES U.O.S.	checked by: TP	scale: NTS	KICKER SUPPORT, 30"-60" Monopole, 4 Sector, 5' Arm	
TOLERANCES UNLESS OTHERWISE SPECIFIED: $X = \pm .12$ ANGLES $\pm 2^{\circ}$ $XX = \pm .06$ FRACTIONS $\pm 1/32$	DATE: 10/20/14	MATERIAL: A36, A500	drawing type: ASSEMBLY DRAWING	
.XXX= ± .03	REVISION:	FINISH: GALV A123	COMMSCOPE <sup>®</sup>	
REMOVE BURRS AND BREAK EDGES .005 DO NOT SCALE THIS PRINT	D	weight 454.51	Hickory, NC 28602 U.S.A.	
4	3		2 1	



3		2	1		
		REVISIONS			
REV.	ECN	DESCRIPTION	BY	DATE	
А	8000005392	INITIAL RELEASE	MSM	10/20/14	

REPLACED CRATE AND GALV BOLT GB0546A

QDL

9/7/2017

D

С

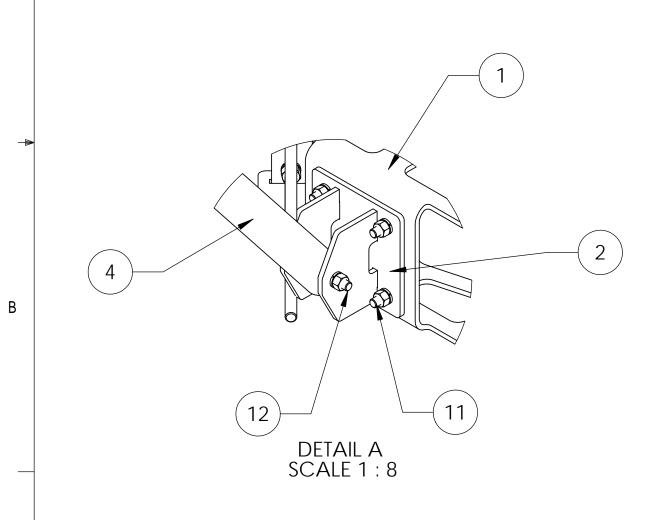
В

8000026067

В

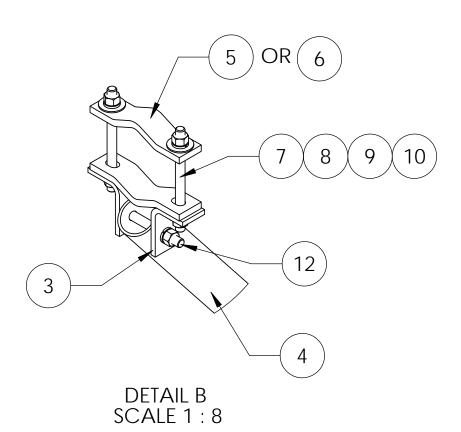
5

		8	7	6	I	5	Ļ	,	
	ITEM	PART NO.	DESCRIPTION		QTY.	WEIGHT	NOTE NO.		
	1	MTC30653060401	3060 4 Sector Ringmo	ount Weldment	4	47.27 LBS			
	2	RK01	KICKER STANDOFF WELDMENT			12.54 LBS			
D	3	RK02	CONNECTION	8	1.21 LBS				
	4	RK60	KICKER ARM SUPPORT TUBE 5'			26.75 LBS			
	5	DCP10	SMALL CLAN	1P HALF	8	2.21 LBS			
	6	MTC323704	Clamp E	Bar	8	2.37 LBS			
	7	MT-381-8	5/8" X 8" GALV THF	READED ROD	8	0.69 LBS		1	
	8	GWF-05	5/8" GALV FLA	r washer	16	0.06 LBS			
	9	GWL-05	5/8" GALV LOC	k washer	16	0.03 LBS			
	10	GN-05	5/8" GALV H	EX NUT	16	0.08 LBS			
	11	GB-0520A	5/8" X 2" GALV BC	DLT KIT (A325)	16	0.26 LBS			
	12	GB-0550A	5/8" X 5" GALV BC	DLT KIT (A325)	8	0.52 LBS		B	
	13	MT38440	3/4" X 40" GALV THREAD	ED ROD GRADE B7	8	4.98 LBS			
	14	GWL-06	3/4" GALV LOC	k washer	16	0.04 LBS			
	15	GN-06	3/4" GALV H	EX NUT	16	0.15 LBS			

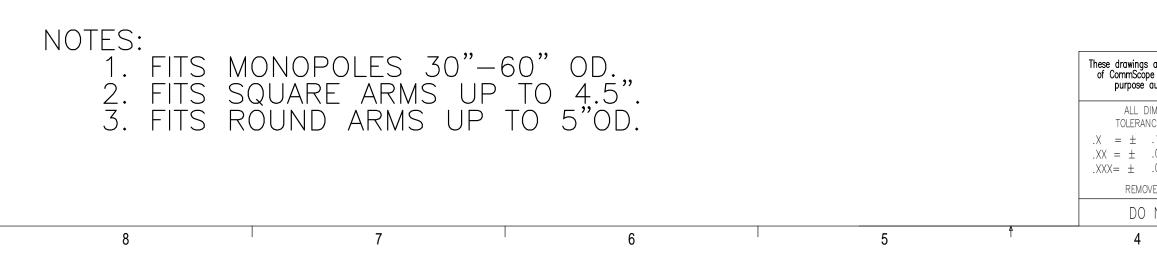


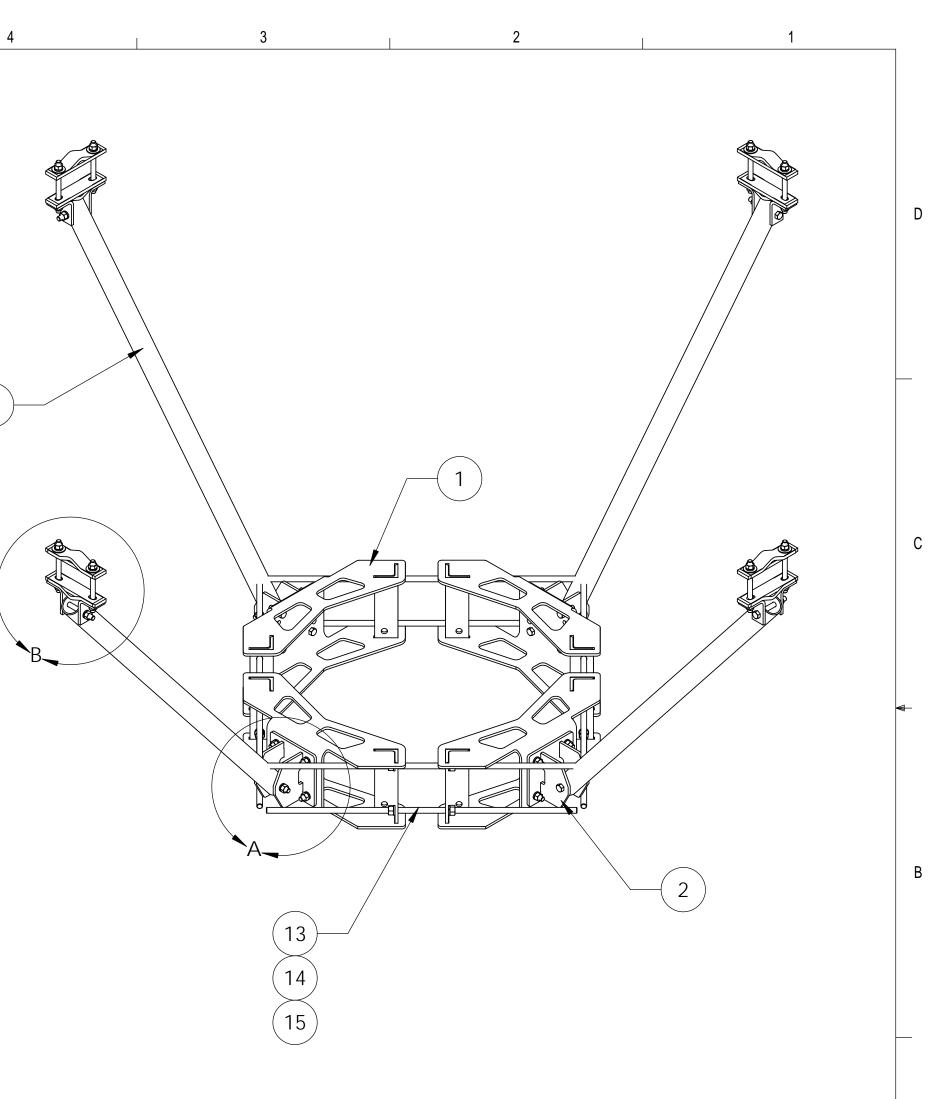
С

А

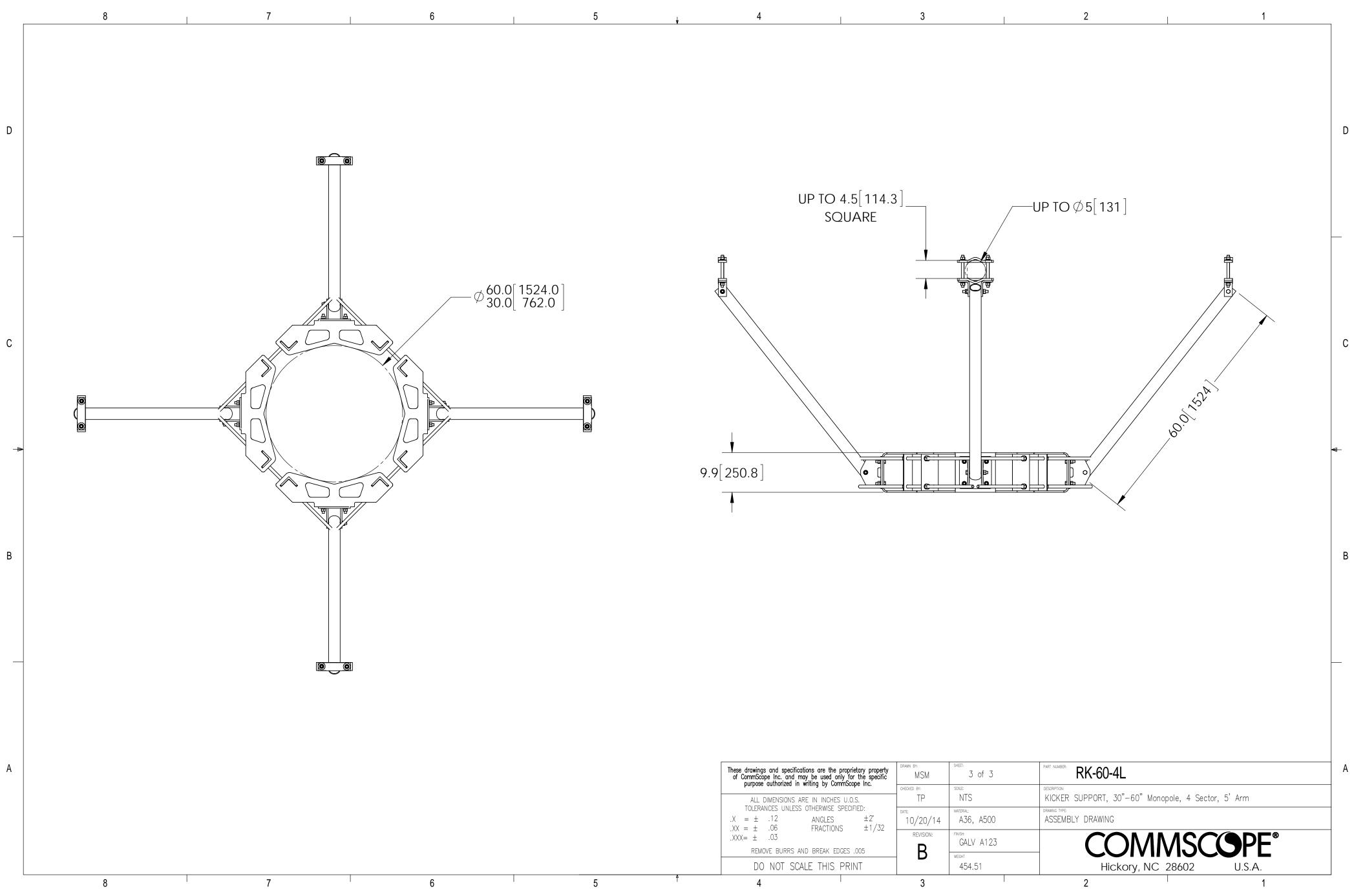


4





gs and specifications are the proprietary property ope Inc. and may be used only for the specific e authorized in writing by CommScope Inc.	drawn by: MSM	sheet: 2 of 3	PART NUMBER: RK-60-4L		А
DIMENSIONS ARE IN INCHES U.O.S.	CHECKED BY: TP	scale: NTS	KICKER SUPPORT, 30"-60" Monor	pole, 4 Sector, 5' Arm	
ANCES UNLESS OTHERWISE SPECIFIED: .12 ANGLES ±2"	DATE: 10/20/14	MATERIAL: A36, A500	DRAWING TYPE: ASSEMBLY DRAWING		
.06 FRACTIONS ±1/32 .03 OVE BURRS AND BREAK EDGES .005	REVISION:	GALV A123	COM	<b>ASCOPE</b> <sup>®</sup>	
) NOT SCALE THIS PRINT	D	<sup>wеснт</sup> 454.51	Hickory, NC		
	3		2	1	



s and specifications are the proprietary property pe Inc. and may be used only for the specific authorized in writing by CommScope Inc.	drawn by: MSM	sheet: 3 of 3	PART NUMBER: RK-60-4L	A
DIMENSIONS ARE IN INCHES U.O.S.	CHECKED BY: TP	scale: NTS	KICKER SUPPORT, 30"-60" Monopole, 4 Sector, 5' Arm	
NCES UNLESS OTHERWISE SPECIFIED: .12 ANGLES ±2° .06 FRACTIONS ±1/32	<sup>date:</sup> 10/20/14	A36, A500	ASSEMBLY DRAWING	
.03 DVE BURRS AND BREAK EDGES .005	REVISION:	GALV A123	<b>COMMSCOPE</b> <sup>®</sup>	
NOT SCALE THIS PRINT		454.51	Hickory, NC 28602 U.S.A.	
	3		2 1	