

# Twin AWS-PCS IMF for Broadcast Auxiliary Service (BAS) co-location, 4.3-10 connectors

- Provides interference mitigation in the Broadcast Auxiliary Service band of 2097.5-2109.5 MHz
- Supports dual band PCS/AWS radios with diplexed ports or diplexed single band radios
- Supports AWS1-4 and PCS bands (1695–1780, 1850–2000 & 2110–2200 MHz)
- Easy to install in existing AWS systems and prevent adjacent channel interference for BAS licensees
- New 4.3-10 connectors for improved PIM performance and size reduction
- Compact form factor with reduced size and weight
- Available in twin (IMFT-AWSBAS-43) and quad (IMFQ-AWSBAS-43) configurations

#### **Product Classification**

Product Type Interference mitigation filter

#### General Specifications

Color Gray
Modularity 2-Twin

Mounting Pipe Hardware

RF Connector Interface

RF Connector Interface Body Style

Long neck

#### **Dimensions**

 Height
 298 mm | 11.732 in

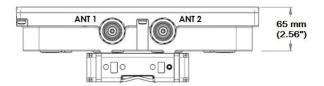
 Width
 204 mm | 8.031 in

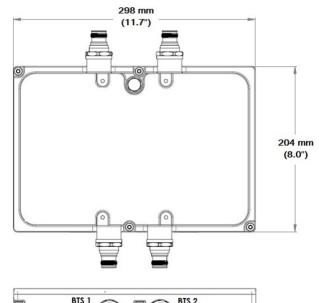
 Depth
 65 mm | 2.559 in

 Ground Screw Diameter
 5 mm | 0.197 in

### Outline Drawing









#### Electrical Specifications, dc Power/Alarm

dc/AISG Pass-through Path ANT port to BTS port

**Lightning Surge Current** 10 kA

**Lightning Surge Current Waveform** 8/20 waveform

### **Electrical Specifications**

 Sub-module
 1 | 2
 1 | 2
 1 | 2

 Branch
 1
 1
 1
 1

**License Band**AWS 1700, Band Pass
PCS 1900, Band Pass
AWS 1700, Band Pass
AWS 1700, Band Pass

#### Electrical Specifications, Band Pass

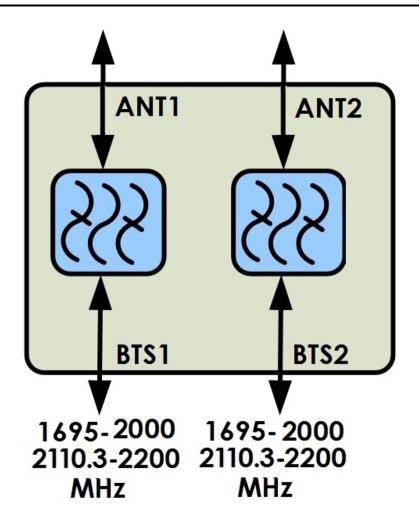
Frequency Range, MHz 1695–1780 2110.3–2110.5 2110.5–2200

Page 2 of 4



	1850-2000		
Insertion Loss, maximum, dB	0.2	1.8	1.3
Insertion Loss, typical, dB	0.1	1.3	0.2
Total Group Delay, maximum, ns	10	480	320
Return Loss, typical, dB	18	18	18
Input Power, RMS, maximum, W	100	100	100
Input Power, PEP, maximum, W	1000	1000	1000
Higher Order PIM, minimum, dBc	-161	-161	-161
Higher Order PIM Test Method	2 x 20 W CW tones	2 x 20 W CW tones	2 x 20 W CW tones
Electrical Specifications, Band Reject			
Frequency Range, MHz		2097.5-2109.5	2097.5-2109.5
Attenuation, minimum, dB		30	30

Block Diagram



#### **Environmental Specifications**

**Operating Temperature**  $-40 \,^{\circ}\text{C}$  to  $+65 \,^{\circ}\text{C}$  (-40  $^{\circ}\text{F}$  to  $+149 \,^{\circ}\text{F}$ )

**Relative Humidity** Up to 100%

**Ingress Protection Test Method**IEC 60529:2001, IP67

Packaging and Weights

IncludedMounting hardwareMounting Hardware Weight0.7 kg | 1.543 lbWeight, without mounting hardware4.1 kg | 9.039 lb

