

Ultra Compact Twin Quadplexer 1400-1800/2100/2300-2600/3400-3800 MHz, All ports DC bypass, with 4.3-10 connectors

- New Combining Solution to introduce 5G, 3.5GHz band
- Industry leading PIM performance
- Suitable for feeders cables reduction
- New 4.3-10 connectors for improved PIM performance and size reduction
- dc/AISG pass-through on all frequency ports
- Clam shell configuration

#### **Product Classification**

Product Type Quadplexer

### General Specifications

ColorGrayModularity2-Twin

MountingPole | WallMounting Pipe HardwareBand clamps (2)RF Connector Interface4.3-10 FemaleRF Connector Interface Body StyleMedium neck

#### **Dimensions**

 Height
 92 mm | 3.622 in

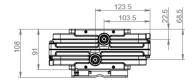
 Width
 230 mm | 9.055 in

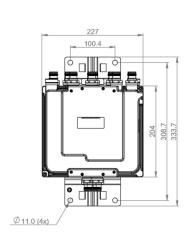
 Depth
 200 mm | 7.874 in

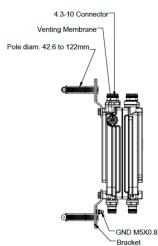
**Mounting Pipe Diameter Range** 42.6–122 mm

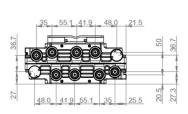
### Outline Drawing













### **Electrical Specifications**

**Impedance** 50 ohm

### Electrical Specifications, dc Power/Alarm

dc/AISG Pass-through Method Factory set

dc/AISG Pass-through PathBranch 1Branch 2Branch 3Branch 3Branch 4dc/AISG Pass-through, combinerBranch 1Branch 2Branch 3Branch 3Branch 4dc/AISG Pass-through, demultiplexerBranch 1Branch 2Branch 3Branch 3Branch 4

**Lightning Surge Current** 5 kA

**Lightning Surge Current Waveform** 8/20 waveform

**COMMSCOPE®** 

### Electrical Specifications, AISG

**AISG Carrier** 2176 KHz ± 100 ppm

Insertion Loss, maximum0.5 dBReturn Loss, minimum18 dB

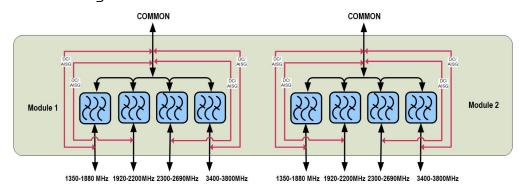
## **Electrical Specifications**

Sub-module	1   2	1   2	1   2	1   2
Branch	1	2	3	4
Port Designation	PORT 1 1350- 1880MHz	PORT 2 1920- 2170MHz	PORT 3 2300- 2690MHz	PORT 4 3400- 3800MHz
License Band	SDL 1400, Band Pass DCS 1800, Band Pass	IMT 2100, Band Pass	TDD 2300, Band Pass IMT 2600, Band Pass TDD 2600, Band Pass	TDD 3500, Band Pass

### Electrical Specifications, Band Pass

Frequency Range, MHz	1350-1525 1710-1880	1920-2170	2300-2690	3400-3800
Insertion Loss, maximum, dB	0.5	0.5	0.4	0.3
Return Loss, minimum, dB	18	18	18	18
Isolation, minimum, dB	50	50	50	50
Input Power, RMS, maximum, W	100	100	100	100
Input Power, PEP, maximum, W	1000	1000	1000	1000
3rd Order PIM, maximum, dBc	-161	-161	-161	-161
3rd Order PIM Test Method	Two +43 dBm carriers	Two +43 dBm carriers	Two +43 dBm carriers	Two +43 dBm carriers

### Block Diagram



## Mechanical Specifications

Wind Speed, maximum 241 km/h (150 mph)

Page 3 of 4

### **Environmental Specifications**

**Operating Temperature**  $-40 \,^{\circ}\text{C} \text{ to } +65 \,^{\circ}\text{C} \, (-40 \,^{\circ}\text{F to } +149 \,^{\circ}\text{F})$ 

**Relative Humidity** 15%-100%

**Corrosion Test Method** IEC 60068-2-11, 30 days

**Ingress Protection Test Method**IEC 60529:2001, IP67

Vibration Test Method IEC 60068-2-6

Packaging and Weights

**Included** Mounting hardware

**Volume** 4.7 L

**Weight, net** 5.7 kg | 12.566 lb