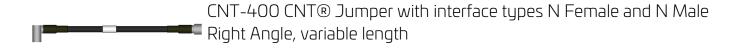
# C400-NFNR

#### **Base Product**



#### **Product Classification**

**Product Type** Braided cable assembly

Product Brand CNT®
Product Series CNT-400

## General Specifications

Attachment, Connector A Field attachment

Attachment, Connector B Field attachment

Body Style, Connector A

Body Style, Connector B

Cable Family

Interface, Connector A

N Female

N Male

Specification Sheet Revision Level A

Variable Length For custom lengths contact 828-324-2200 or 1-800-982-1708 (toll free), or your local

CommScope representative

#### **Dimensions**

 Length
 0 m | 0 ft

 Nominal Size
 0.400 in

#### VSWR/Return Loss

Frequency Band VSWR Return Loss (dB)

**700–3000 MHz** 1.433 14.99

Jumper Assembly Sample Label



## C400-NFNR



## Regulatory Compliance/Certifications

Agency Classification

ISO 9001:2015 Designed, manufactured and/or distributed under this quality management system

#### Included Products

400BPNR-C-Type N Male Right Angle for CNT-400 braided cable400BPNR-C-CR-Type N Male Right Angle for CNT-400 braided cable400BPNR-C-G-Type N Male Right Angle for CNT-400 braided cable

400PNF-C – Type N Female for CNT-400 braided cable

400PNR-C Type N Male Right Angle for CNT-400 braided cable

CNT-400 - CNT-400, CNT® 50 Ohm Braided Coaxial Cable, variable, black PE jacket

CNT-400-SFR - CNT-400-SFR, C CNT® 50 Ohm Braided Coaxial Cable, black non-halogenated, fire retardant

polyolefin jacket, B2ca S1a d0 a1 Compliant

CNT-400-W - CNT-400-W, CNT® 50 Ohm Braided Coaxial Cable, variable, white PE jacket





## Type N Male Right Angle for CNT-400 braided cable

#### **Product Classification**

 Product Type
 Braided cable connector

 Product Brand
 CNT® | ConQuest®

## General Specifications

Body Style Right angle
Inner Contact Attachment Method Captivated
Inner Contact Plating Silver
Interface N Male
Outer Contact Attachment Method Clamp

Outer Contact Plating Trimetal

#### **Dimensions**

 Height
 35.69 mm | 1.405 in

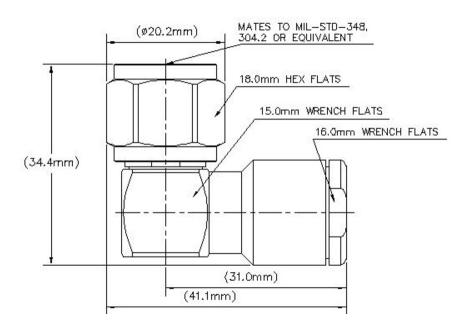
 Width
 22.33 mm | 0.879 in

 Length
 49.28 mm | 1.94 in

Nominal Size 0.405 in

## Outline Drawing





## **Electrical Specifications**

Insertion Loss, typical	0.05 dB
Cable Impedance	50 ohm
Connector Impedance	50 ohm
dc Test Voltage	2500 V
Inner Contact Resistance, maximum	1 m0hm
Insulation Resistance, minimum	5000 MOhm
Operating Frequency Band	0 - 6000 MHz
Outer Contact Resistance, maximum	0.25 mOhm
Peak Power, maximum	10 kW
RF Operating Voltage, maximum (vrms)	707 V

## VSWR/Return Loss

Frequency Band	VSWR	Return Loss (dB)
0-3000 MHz	1.064	30.18
3000-6000 MHz	1.171	22.08

## Mechanical Specifications

Connector Retention Tensile Force330 N | 74.187 lbfConnector Retention Torque0.56 N-m | 4.956 in lb

Page 4 of 28

1.7 N-m | 15.046 in lb **Coupling Nut Proof Torque** 

**Coupling Nut Proof Torque Method** IEC 61169-16:9.3.6

**Coupling Nut Retention Force** 450 N | 101.164 lbf

**Coupling Nut Retention Force Method** IEC 61169-16:9.3.11

**Interface Durability** 500 cycles

**Interface Durability Method** IEC 61169-16:9.5

Mechanical Shock Test Method IEC 60068-2-27

#### **Environmental Specifications**

**Operating Temperature** -40 °C to +85 °C (-40 °F to +185 °F)

-65 °C to +125 °C (-85 °F to +257 °F) **Storage Temperature** 

**Attenuation, Ambient Temperature** 20 °C | 68 °F

**Average Power, Ambient Temperature** 40 °C | 104 °F

**Average Power, Inner Conductor Temperature** 100 °C | 212 °F

**Climatic Sequence Test Method** IEC 60068-1

**Corrosion Test Method** IEC 60068-2-11

**Damp Heat Steady State Test Method** IEC 60068-2-3

**Immersion Depth** 1 m

**Immersion Test Mating** Mated

**Immersion Test Method** IEC 60529:2001, IP68

Thermal Shock Test Method IFC 60068-2-14

Vibration Test Method IEC 60068-2-6

Packaging and Weights

Weight, net 135 g | 0.298 lb

## Regulatory Compliance/Certifications

#### **Agency** CHINA-ROHS Below maximum concentration value ISO 9001:2015 Designed, manufactured and/or distributed under this quality management system

Classification

**REACH-SVHC** Compliant as per SVHC revision on www.commscope.com/ProductCompliance

**ROHS** Compliant **UK-ROHS** Compliant





#### \* Footnotes

**Insertion Loss, typical** 0.05√ freq (GHz) (not applicable for elliptical waveguide)

**Immersion Depth** Immersion at specified depth for 24 hours





## Type N Male Right Angle for CNT-400 braided cable

#### **Product Classification**

 Product Type
 Braided cable connector

 Product Brand
 CNT® | ConQuest®

## General Specifications

Body StyleRight angleInner Contact Attachment MethodCaptivatedInner Contact PlatingSilverInterfaceN MaleOuter Contact Attachment MethodCrimp

 Outer Contact Attachment Method
 Crimp

 Outer Contact Plating
 Trimetal

#### **Dimensions**

 Height
 41.63 mm | 1.639 in

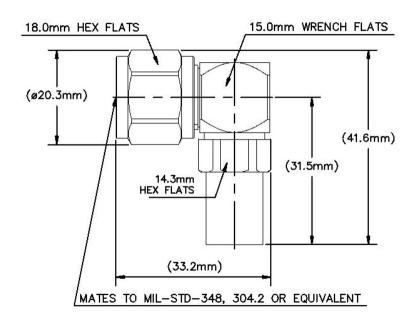
 Width
 20.25 mm | 0.797 in

 Length
 33.19 mm | 1.307 in

Nominal Size 0.405 in



## Outline Drawing



## **Electrical Specifications**

Insertion Loss, typical 0.05 dB **Cable Impedance** 50 ohm **Connector Impedance** 50 ohm dc Test Voltage 2500 V **Inner Contact Resistance, maximum** 1 m0hm Insulation Resistance, minimum 5000 MOhm 0 - 6000 MHz **Operating Frequency Band** 0.25 m0hm **Outer Contact Resistance, maximum** 10 kW Peak Power, maximum 707 V RF Operating Voltage, maximum (vrms)

#### VSWR/Return Loss

Frequency Band VSWR Return Loss (dB)

**0–3000 MHz** 1.064 30.18

**COMMSCOPE®** 

**3000–6000 MHz** 1.171 22.08

Mechanical Specifications

**Connector Retention Tensile Force** 330 N | 74.187 lbf

**Connector Retention Torque** 0.56 N-m | 4.956 in lb

**Coupling Nut Proof Torque** 1.7 N-m | 15.046 in lb

**Coupling Nut Proof Torque Method** IEC 61169-16:9.3.6

**Coupling Nut Retention Force** 450 N | 101.164 lbf

**Coupling Nut Retention Force Method**IEC 61169-16:9.3.11

Interface Durability 500 cycles

Interface Durability Method IEC 61169-16:9.5

Mechanical Shock Test Method IEC 60068-2-27

**Environmental Specifications** 

Operating Temperature  $-40 \,^{\circ}\text{C}$  to  $+85 \,^{\circ}\text{C}$  ( $-40 \,^{\circ}\text{F}$  to  $+185 \,^{\circ}\text{F}$ )

Storage Temperature  $-65 \,^{\circ}\text{C}$  to  $+125 \,^{\circ}\text{C}$  (-85  $^{\circ}\text{F}$  to  $+257 \,^{\circ}\text{F}$ )

Attenuation, Ambient Temperature  $20~^{\circ}\text{C} \mid 68~^{\circ}\text{F}$ 

**Average Power, Ambient Temperature** 40 °C | 104 °F

**Average Power, Inner Conductor Temperature** 100 °C | 212 °F

Climatic Sequence Test Method IEC 60068-1

Corrosion Test Method IEC 60068-2-11

Damp Heat Steady State Test MethodIEC 60068-2-3

**Thermal Shock Test Method** IEC 60068-2-14

Vibration Test Method IEC 60068-2-6

Packaging and Weights

**ROHS** 

**Weight, net** 53.42 g | 0.118 lb

## Regulatory Compliance/Certifications

Compliant

Agency	Classification
CHINA-ROHS	Below maximum concentration value
ISO 9001:2015	Designed, manufactured and/or distributed under this quality management system
REACH-SVHC	Compliant as per SVHC revision on www.commscope.com/ProductCompliance



Page 9 of 28



**UK-ROHS** 

Compliant



## \* Footnotes

**Insertion Loss, typical** 0.05√ freq (GHz) (not applicable for elliptical waveguide)



# 400BPNR-C-G

#### Type N Male Right Angle for CNT-400 braided cable

#### **Product Classification**

 Product Type
 Braided cable connector

 Product Brand
 CNT® | ConQuest®

General Specifications

Body Style Right angle
Inner Contact Attachment Method Captivated

Inner Contact PlatingGoldInterfaceN MaleOuter Contact Attachment MethodClampOuter Contact PlatingTrimetal

**Dimensions** 

 Height
 35.69 mm | 1.405 in

 Width
 22.33 mm | 0.879 in

 Length
 49.28 mm | 1.94 in

Nominal Size 0.405 in

**Electrical Specifications** 

0.05 dB Insertion Loss, typical **Cable Impedance** 50 ohm **Connector Impedance** 50 ohm dc Test Voltage 2500 V Inner Contact Resistance, maximum 1 m0hm Insulation Resistance, minimum 5000 MOhm **Operating Frequency Band** 0 - 6000 MHz **Outer Contact Resistance, maximum** 0.25 m0hm Peak Power, maximum 10 kW RF Operating Voltage, maximum (vrms) 707 V

VSWR/Return Loss



## 400BPNR-C-G

Frequency Band VSWR Return Loss (dB)

**0–3000 MHz** 1.064 30.18 **3000–6000 MHz** 1.171 22.08

Mechanical Specifications

**Connector Retention Tensile Force** 330 N | 74.187 lbf

Connector Retention Torque0.56 N-m | 4.956 in lbCoupling Nut Proof Torque1.7 N-m | 15.046 in lb

Coupling Nut Proof Torque MethodIEC 61169-16:9.3.6Coupling Nut Retention Force450 N | 101.164 lbfCoupling Nut Retention Force MethodIEC 61169-16:9.3.11

Interface Durability 500 cycles

Interface Durability MethodIEC 61169-16:9.5Mechanical Shock Test MethodIEC 60068-2-27

#### **Environmental Specifications**

Operating Temperature  $-40 \,^{\circ}\text{C}$  to  $+85 \,^{\circ}\text{C}$  (-40  $^{\circ}\text{F}$  to  $+185 \,^{\circ}\text{F}$ )

Storage Temperature  $-65 \,^{\circ}\text{C}$  to  $+125 \,^{\circ}\text{C}$  (-85  $^{\circ}\text{F}$  to  $+257 \,^{\circ}\text{F}$ )

Attenuation, Ambient Temperature  $20 \, ^{\circ}\text{C} \mid 68 \, ^{\circ}\text{F}$ Average Power, Ambient Temperature  $40 \, ^{\circ}\text{C} \mid 104 \, ^{\circ}\text{F}$ Average Power, Inner Conductor Temperature  $100 \, ^{\circ}\text{C} \mid 212 \, ^{\circ}\text{F}$ 

Climatic Sequence Test MethodIEC 60068-1Corrosion Test MethodIEC 60068-2-11Damp Heat Steady State Test MethodIEC 60068-2-3

Immersion Depth1 mImmersion Test MatingMated

**Immersion Test Method** IEC 60529:2001, IP68

Thermal Shock Test Method IEC 60068-2-14

Vibration Test Method IEC 60068-2-6

Packaging and Weights

**Weight, net** 135 g | 0.298 lb

Regulatory Compliance/Certifications

**COMMSCOPE®** 

# 400BPNR-C-G

Agency Classification

ISO 9001:2015 Designed, manufactured and/or distributed under this quality management system

\* Footnotes

**Insertion Loss, typical** 0.05√ freq (GHz) (not applicable for elliptical waveguide)

**Immersion Depth** Immersion at specified depth for 24 hours



# 400PNF-C



## Type N Female for CNT-400 braided cable

#### **Product Classification**

 Product Type
 Braided cable connector

 Product Brand
 CNT® | ConQuest®

## General Specifications

Body Style Straight
Inner Contact Attachment Method Captivated
Inner Contact Plating Gold

InterfaceN FemaleOuter Contact Attachment MethodClampOuter Contact PlatingTrimetalPressurizableNo

#### **Dimensions**

 Width
 19 mm | 0.748 in

 Length
 40.84 mm | 1.608 in

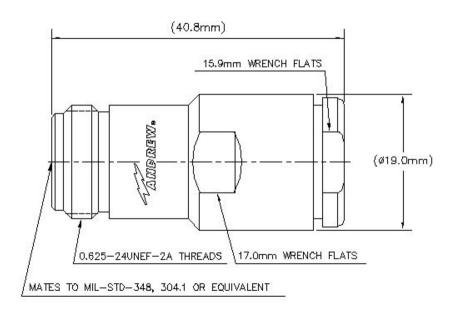
 Diameter
 19 mm | 0.748 in

 Nominal Size
 0.405 in

## Outline Drawing



# 400PNF-C



## **Electrical Specifications**

**Insertion Loss, typical** 0.05 dB

Average Power at Frequency 580.0 W @ 900 MHz

Cable Impedance50 ohmConnector Impedance50 ohmdc Test Voltage2500 VInner Contact Resistance, maximum1 mOhm

Insulation Resistance, minimum5000 MOhmOperating Frequency Band0 - 6000 MHzOuter Contact Resistance, maximum0.25 mOhm

Peak Power, maximum 10 kW RF Operating Voltage, maximum (vrms) 707 V

## VSWR/Return Loss

Frequency Band	VSWR	Return Loss (dB)
0-3000 MHz	1.045	33.15
3000-6000 MHz	1 172	22.03

Mechanical Specifications

**Connector Retention Tensile Force** 330 N | 74.187 lbf

Page 15 of 28



## 400PNF-C

**Connector Retention Torque** 0.56 N-m | 4.956 in lb | 0.75 N-m | 6.638 in lb

Insertion Force 28 N | 6.295 lbf
Insertion Force Method IEC 61169-16:9.3.5

Interface Durability 500 cycles

Interface Durability MethodIEC 61169-16:9.5Mechanical Shock Test MethodIEC 60068-2-27

#### **Environmental Specifications**

Operating Temperature  $-40 \,^{\circ}\text{C}$  to  $+85 \,^{\circ}\text{C}$  (-40  $^{\circ}\text{F}$  to  $+185 \,^{\circ}\text{F}$ )

Storage Temperature  $-65 \,^{\circ}\text{C}$  to  $+125 \,^{\circ}\text{C}$  (-85  $^{\circ}\text{F}$  to  $+257 \,^{\circ}\text{F}$ )

Attenuation, Ambient Temperature20 °C | 68 °FAverage Power, Ambient Temperature40 °C | 104 °FAverage Power, Inner Conductor Temperature100 °C | 212 °F

Climatic Sequence Test MethodIEC 60068-1Corrosion Test MethodIEC 60068-2-11Damp Heat Steady State Test MethodIEC 60068-2-3

Immersion Depth1 mImmersion Test MatingMated

Immersion Test Method IEC 60529:2001, IP68

Thermal Shock Test Method IEC 60068-2-14

Vibration Test Method IEC 60068-2-6

Packaging and Weights

**Weight, net** 53.19 g | 0.117 lb

## Regulatory Compliance/Certifications

Agency Classification

ISO 9001:2015 Designed, manufactured and/or distributed under this quality management system

\* Footnotes

**Insertion Loss, typical** 0.05√-freq (GHz) (not applicable for elliptical waveguide)

**Immersion Depth** Immersion at specified depth for 24 hours

Page 16 of 28





## Type N Male Right Angle for CNT-400 braided cable

#### **Product Classification**

Product Type Braided cable connector

Product Brand CNT®

General Specifications

Body Style Right angle
Inner Contact Attachment Method Captivated

Inner Contact PlatingSilverInterfaceN MaleOuter Contact Attachment MethodClampOuter Contact PlatingSilver

#### **Dimensions**

 Height
 35.69 mm | 1.405 in

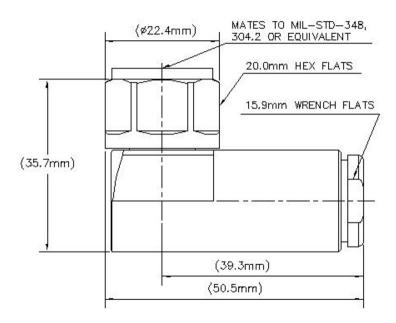
 Width
 22.33 mm | 0.879 in

 Length
 49.28 mm | 1.94 in

Nominal Size 0.405 in

## Outline Drawing





## **Electrical Specifications**

**Insertion Loss, typical** 0.05 dB

Average Power at Frequency 580.0 W @ 900 MHz

Cable Impedance50 ohmConnector Impedance50 ohmdc Test Voltage2500 VInner Contact Resistance, maximum1 mOhm

Insulation Resistance, minimum5000 MOhmOperating Frequency Band0 - 6000 MHzOuter Contact Resistance, maximum0.25 mOhm

Peak Power, maximum 10 kW RF Operating Voltage, maximum (vrms) 707 V

## VSWR/Return Loss

Frequency Band	VSWR	Return Loss (dB
0-3000 MHz	1.064	30.18
3000-6000 MHz	1 171	22.08

Mechanical Specifications

**Connector Retention Tensile Force** 330 N | 74.187 lbf

Page 18 of 28



**Connector Retention Torque** 0.56 N-m | 4.956 in lb | 0.75 N-m | 6.638 in lb

Coupling Nut Proof Torque 1.7 N-m | 15.046 in lb Coupling Nut Proof Torque Method IEC 61169-16:9.3.6

**Coupling Nut Retention Force** 450 N | 101.164 lbf

**Coupling Nut Retention Force Method** IEC 61169-16:9.3.11

Interface Durability 500 cycles

Interface Durability Method IEC 61169-16:9.5

Mechanical Shock Test Method IEC 60068-2-27

## **Environmental Specifications**

Operating Temperature  $-40 \, ^{\circ}\text{C} \text{ to } +85 \, ^{\circ}\text{C} \, (-40 \, ^{\circ}\text{F to } +185 \, ^{\circ}\text{F})$ 

**Storage Temperature**  $-65 \,^{\circ}\text{C}$  to  $+125 \,^{\circ}\text{C}$  (-85  $^{\circ}\text{F}$  to  $+257 \,^{\circ}\text{F}$ )

Attenuation, Ambient Temperature  $20 \, ^{\circ}\text{C} \mid 68 \, ^{\circ}\text{F}$ Average Power, Ambient Temperature  $40 \, ^{\circ}\text{C} \mid 104 \, ^{\circ}\text{F}$ 

**Average Power, Inner Conductor Temperature** 100 °C | 212 °F

Climatic Sequence Test Method IEC 60068-1

Corrosion Test Method IEC 60068-2-11

**Damp Heat Steady State Test Method** IEC 60068-2-3

**Immersion Depth** 1 m

Immersion Test Mating Mated

Immersion Test Method IEC 60529:2001, IP68

Thermal Shock Test Method IEC 60068-2-14

Vibration Test Method IEC 60068-2-6

Packaging and Weights

**Weight, net** 135 g | 0.298 lb

## Regulatory Compliance/Certifications

Agency	Classification
CHINA-ROHS	Below maximum concentration value
ISO 9001:2015	Designed, manufactured and/or distributed under this quality management system
REACH-SVHC	Compliant as per SVHC revision on www.commscope.com/ProductCompliance
ROHS	Compliant



Page 19 of 28



**UK-ROHS** 

Compliant



## \* Footnotes

**Insertion Loss, typical** 0.05√ freq (GHz) (not applicable for elliptical waveguide)

**Immersion Depth** Immersion at specified depth for 24 hours



## CNT-400, CNT® 50 Ohm Braided Coaxial Cable, variable, black PE jacket



#### **Product Classification**

Product Type Braided coaxial cable

Product Brand CNT®

Product Series CNT-400

#### General Specifications

Braid Coverage 90 %

Cable Type CNT-400

Jacket Color Black

#### **Dimensions**

 Diameter Over Dielectric
 7.24 mm | 0.285 in

 Diameter Over Jacket
 10.29 mm | 0.405 in

 Diameter Over Tape
 7.391 mm | 0.291 in

 Inner Conductor OD
 2.74 mm | 0.108 in

 Outer Conductor OD
 8.08 mm | 0.318 in

Nominal Size 0.400 in

## **Electrical Specifications**

Cable Impedance 50 ohm

**Capacitance** 78 pF/m | 23.774 pF/ft

dc Resistance, Inner Conductor4.69 ohms/km | 1.43 ohms/kftdc Resistance, Outer Conductor5.61 ohms/km | 1.71 ohms/kft

dc Test Voltage 2500 V

Jacket Spark Test Voltage (rms) 4000 V

COMMSCOPE®

## CNT-400

Maximum Frequency 16.2 GHz

**Operating Frequency Band** 30 – 6000 MHz

Peak Power16 kWShielding Effectiveness90 dB

Velocity 85 %

Material Specifications

Braid Material Tinned copper

**Dielectric Material** Foam PE

**Jacket Material** Non-halogenated PE

Inner Conductor Material Copper-clad aluminum wire

Shield Tape Material Aluminum

Mechanical Specifications

Minimum Bend Radius, single Bend 25.4 mm | 1 in

 Tensile Strength
 73 kg | 160.937 lb

 Bending Moment
 0.7 N-m | 6.196 in lb

Flat Plate Crush Strength 0.7 kg/mm | 39.198 lb/in

**Environmental Specifications** 

Installation temperature  $-40 \,^{\circ}\text{C}$  to  $+85 \,^{\circ}\text{C}$  (-40  $^{\circ}\text{F}$  to  $+185 \,^{\circ}\text{F}$ )

Operating Temperature  $-40 \,^{\circ}\text{C}$  to  $+85 \,^{\circ}\text{C}$  (-40  $^{\circ}\text{F}$  to  $+185 \,^{\circ}\text{F}$ )

**Storage Temperature**  $-70 \,^{\circ}\text{C} \text{ to } +85 \,^{\circ}\text{C} \, (-94 \,^{\circ}\text{F to } +185 \,^{\circ}\text{F})$ 

Packaging and Weights

Cable weight 0.1 kg/m | 0.067 lb/ft

Regulatory Compliance/Certifications

Agency Classification

CHINA-ROHS Below maximum concentration value

ISO 9001:2015 Designed, manufactured and/or distributed under this quality management system

REACH-SVHC Compliant as per SVHC revision on www.commscope.com/ProductCompliance

ROHS Compliant UK-ROHS Compliant



# CNT-400



# CNT-400-SFR



CNT-400-SFR, C CNT® 50 Ohm Braided Coaxial Cable, black non-halogenated, fire retardant polyolefin jacket, B2ca S1a d0 a1 Compliant

#### **Product Classification**

Product Type Braided coaxial cable

Product Brand CNT®

**Product Series** CNT-400

General Specifications

Braid Coverage 90 %
Cable Type CNT-400
Jacket Color Black

**Dimensions** 

 Diameter Over Dielectric
 7.24 mm | 0.285 in

 Diameter Over Jacket
 10.29 mm | 0.405 in

 Diameter Over Tape
 7.391 mm | 0.291 in

 Inner Conductor OD
 2.74 mm | 0.108 in

 Outer Conductor OD
 8.08 mm | 0.318 in

Nominal Size 0.400 in

**Electrical Specifications** 

Cable Impedance 50 ohm

**Capacitance** 78 pF/m | 23.774 pF/ft

dc Resistance, Inner Conductor4.49 ohms/km | 1.369 ohms/kftdc Resistance, Outer Conductor5.61 ohms/km | 1.71 ohms/kft

dc Test Voltage 2500 V

Jacket Spark Test Voltage (rms) 4000 V

Page 24 of 28



# CNT-400-SFR

Maximum Frequency 16.2 GHz

Operating Frequency Band 30 - 6000 MHz

Peak Power16 kWShielding Effectiveness90 dBVelocity85 %

Material Specifications

Braid Material Tinned copper
Dielectric Material Foam PE

Jacket Material Non-halogenated, fire retardant polyolefin

Inner Conductor Material Copper-clad aluminum wire

Shield Tape Material Aluminum

Mechanical Specifications

Minimum Bend Radius, single Bend25.4 mm | 1 inTensile Strength73 kg | 160.937 lbBending Moment0.7 N-m | 6.196 in lbFlat Plate Crush Strength0.7 kg/mm | 39.198 lb/in

**Environmental Specifications** 

Installation temperature  $-40 \,^{\circ}\text{C}$  to  $+60 \,^{\circ}\text{C}$  ( $-40 \,^{\circ}\text{F}$  to  $+140 \,^{\circ}\text{F}$ )

Operating Temperature  $-40 \,^{\circ}\text{C}$  to  $+60 \,^{\circ}\text{C}$  ( $-40 \,^{\circ}\text{F}$  to  $+140 \,^{\circ}\text{F}$ )

Storage Temperature  $-40 \,^{\circ}\text{C}$  to  $+60 \,^{\circ}\text{C}$  ( $-40 \,^{\circ}\text{F}$  to  $+140 \,^{\circ}\text{F}$ )

EN50575 CPR Cable EuroClass Fire PerformanceB2caEN50575 CPR Cable EuroClass Smoke Ratings1aEN50575 CPR Cable EuroClass Droplets Ratingd0EN50575 CPR Cable EuroClass Acidity Ratinga1

Smoke Index Test Method IEC 61034

Toxicity Index Test Method IEC 60754-2

Packaging and Weights

 $\textbf{Cable weight} \hspace{1.5cm} \textbf{0.1 kg/m } \hspace{0.2cm} \textbf{0.067 lb/ft}$ 

Regulatory Compliance/Certifications

**COMMSCOPE®** 

# CNT-400-SFR

Agency

Classification

**CENELEC** 

EN 50575 compliant, Declaration of Performance (DoP) available

ISO 9001:2015

Designed, manufactured and/or distributed under this quality management system

CENELEC

## CNT-400-W

CNT-400-W, CNT® 50 Ohm Braided Coaxial Cable, variable, white PE jacket



#### **Product Classification**

Product Type Braided coaxial cable

Product Brand CNT®
Product Series CNT-400

## General Specifications

Braid Coverage 90 %

Cable Type CNT-400

Jacket Color White

#### **Dimensions**

 Diameter Over Dielectric
 7.24 mm | 0.285 in

 Diameter Over Jacket
 10.29 mm | 0.405 in

 Diameter Over Tape
 7.391 mm | 0.291 in

 Inner Conductor OD
 2.74 mm | 0.108 in

 Outer Conductor OD
 8.08 mm | 0.318 in

 Nominal Size
 0.400 in

## **Electrical Specifications**

Cable Impedance 50 ohm

**Capacitance** 78 pF/m | 23.774 pF/ft

dc Resistance, Inner Conductor4.69 ohms/km | 1.43 ohms/kftdc Resistance, Outer Conductor5.61 ohms/km | 1.71 ohms/kft

dc Test Voltage 2500 ∨
Jacket Spark Test Voltage (rms) 4000 ∨

**COMMSCOPE®** 

## CNT-400-W

Maximum Frequency 16.2 GHz

Operating Frequency Band 30 - 6000 MHz

Peak Power16 kWShielding Effectiveness90 dBVelocity85 %

Material Specifications

Braid Material Tinned copper

**Dielectric Material** Foam PE

**Jacket Material** Non-halogenated PE

Inner Conductor Material Copper-clad aluminum wire

Shield Tape Material Aluminum

Mechanical Specifications

Minimum Bend Radius, single Bend 25.4 mm | 1 in

Tensile Strength 73 kg | 160.937 lb

**Bending Moment** 0.7 N-m | 6.196 in lb

Flat Plate Crush Strength 0.7 kg/mm | 39.198 lb/in

**Environmental Specifications** 

Installation temperature  $-40 \,^{\circ}\text{C}$  to  $+85 \,^{\circ}\text{C}$  (-40  $^{\circ}\text{F}$  to  $+185 \,^{\circ}\text{F}$ )

Operating Temperature  $-40 \,^{\circ}\text{C}$  to  $+85 \,^{\circ}\text{C}$  (-40  $^{\circ}\text{F}$  to  $+185 \,^{\circ}\text{F}$ )

Storage Temperature  $-70 \,^{\circ}\text{C}$  to  $+85 \,^{\circ}\text{C}$  (-94  $^{\circ}\text{F}$  to  $+185 \,^{\circ}\text{F}$ )

Packaging and Weights

**Cable weight** 0.1 kg/m | 0.067 lb/ft

Regulatory Compliance/Certifications

Agency Classification

ISO 9001:2015 Designed, manufactured and/or distributed under this quality management system

