

Fiber Optic Indoor/outdoor 3 mm Drop Cable Assembly, LC/APC-LC/APC, 100 M

#### **Product Classification**

Regional Availability EMEA

Product Type Fiber drop cable assembly

Product Series FID

Ordering Note For custom cable assembly lengths, please contact your local

CommScope representative

## General Specifications

Cable Type Stapleable - Round

Connector A, quantity

Color, boot A Green

Color, connector A Green

Connector B, quantity 1

Color, boot B Green

Color, connector B Green

Interface, Connector A LC/APC

Interface Feature, connector A Male

Interface, Connector B LC/APC

Interface Feature, connector B Male

Jacket Color Black

Total Fibers, quantity 1

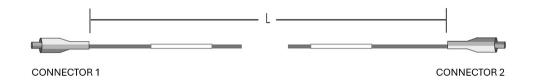
#### **Dimensions**

Cable Assembly Length 100 m | 328.084 ft

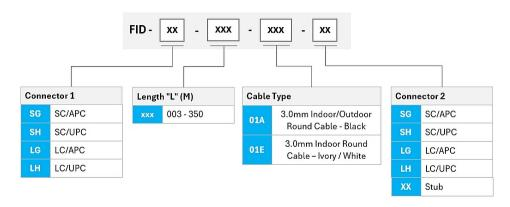
Cable Outer Diameter 3.0 mm (0.12 in)

Dimension Drawing

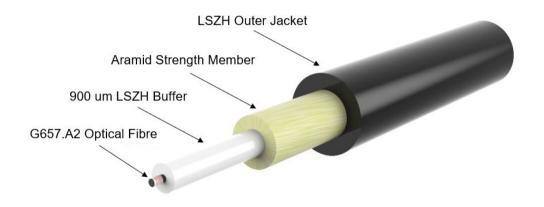




## Ordering Tree



## Representative Image



## Material Specifications

Page 2 of 7

Jacket Material Low Smoke Zero Halogen (LSZH)

Mechanical Specifications

Minimum Bend Radius, loaded50 mm1.969 inMinimum Bend Radius, unloaded30 mm1.181 inTensile Load, long term, maximum30 N | 6.744 lbfTensile Load, short term, maximum100 N | 22.481 lbf

Cable Crush Resistance, maximum 10 N/mm | 57.101 lb/in

Optical Specifications

**Fiber Mode** Singlemode

**Fiber Type** G.657.A2, TeraSPEED®

Insertion Loss, maximum, connector A0.25 dBInsertion Loss, maximum, connector B0.25 dBReturn Loss, minimum, connector A60 dBReturn Loss, minimum, connector B60 dB

**Environmental Specifications** 

Installation temperature  $-20 \,^{\circ}\text{C}$  to  $+60 \,^{\circ}\text{C}$  (-4  $^{\circ}\text{F}$  to  $+140 \,^{\circ}\text{F}$ )

Operating Temperature  $-40 \,^{\circ}\text{C}$  to  $+70 \,^{\circ}\text{C}$  (-40  $^{\circ}\text{F}$  to  $+158 \,^{\circ}\text{F}$ )

Storage Temperature  $-40 \,^{\circ}\text{C}$  to  $+75 \,^{\circ}\text{C}$  (-40  $^{\circ}\text{F}$  to  $+167 \,^{\circ}\text{F}$ )

EN50575 CPR Cable EuroClass Fire Performance Dca

Environmental SpaceIndoor/OutdoorJacket UV ResistanceUV stabilizedQualification StandardsIEC 60794-1-2

Packaging and Weights

Packaging quantity 1

**Weight, net** 0.99 kg | 2.183 lb

Regulatory Compliance/Certifications

Agency Classification

CHINA-ROHS Below maximum concentration value

REACH-SVHC Compliant as per SVHC revision on www.commscope.com/ProductCompliance

**COMMSCOPE®** 

ROHS

Compliant

**UK-ROHS** 

Compliant



#### Included Products

810010113/DB C-001-DN-8G1-M01BK/30D/D-UK00 Indoor/Outdoor Fiber Optic Drop cable, 1 Fiber G657 A2 0.9mm tight buffer. Breaking load Max 2000N. Suitable for installation under overhead power lines  $\leq$ 11kV, vertical clearance  $\geq$ 1.8m.



# 810010113/DB | C-001-DN-8G1-M01BK/30D/D-UK00



Indoor/Outdoor Fiber Optic Drop cable, 1 Fiber G657 A2 0.9mm tight buffer. Breaking load Max 2000N. Suitable for installation under overhead power lines ≤11kV, vertical clearance ≥1.8m.

Fire retardant Outside plant LSZH jacket grade, suitable for drop / aerial installations of up to 68 m. Can be routed indoor.

#### **Product Classification**

Regional Availability

Asia | Australia/New Zealand | EMEA | North America

Portfolio CommScope®

Product Type Fiber indoor/outdoor cable

General Specifications

Cable Type Drop | Tight buffer

Construction Type All Dielectric | Non-armored

Subunit TypeGel-freeJacket ColorBlackJacket MarkingMeters

Jacket Marking Method Inkjet

Jacket Marking Text COMMSCOPE GB OPTICAL CABLE 810010113/DB 1x G657A2 SM LSZH

[DOM] [SERIAL NUMBER] [METER MARK]

Subunit, quantity 1

Fibers per Subunit, quantity 1

Total Fiber Count 1

**Dimensions** 

Buffer Tube/Subunit Diameter0.9 mm | 0.035 inDiameter Over Jacket3 mm | 0.118 in

Representative Image



# 810010113/DB | C-001-DN-8G1-M01BK/30D/D-UK00



### Material Specifications

Jacket Material Low Smoke Zero Halogen (LSZH)

Mechanical Specifications

Minimum Bend Radius, loaded30 mm1.181 inTensile Load, long term, maximum300 N67.443 lbfTensile Load, short term, maximum620 N139.382 lbf

**Compression** 20 N/mm | 114.203 lb/in

Compression Test Method IEC 60794-1 E3

**Impact** 2 N-m | 17.701 in lb

Impact Test Method IEC 60794-1 E4

**Strain** See long and short term tensile loads

Strain Test Method IEC 60794-1 E1

Twist 10 cycles

Twist Test Method IEC 60794-1 E7

**Optical Specifications** 

**Fiber Type** G.657.A2, TeraSPEED®

COMMSC PE°

# 810010113/DB | C-001-DN-8G1-M01BK/30D/D-UK00

## **Environmental Specifications**

Installation temperature  $-10 \,^{\circ}\text{C}$  to  $+60 \,^{\circ}\text{C}$  (+14  $^{\circ}\text{F}$  to +140  $^{\circ}\text{F}$ )

Operating Temperature  $-30 \,^{\circ}\text{C}$  to  $+65 \,^{\circ}\text{C}$  (-22  $^{\circ}\text{F}$  to +149  $^{\circ}\text{F}$ )

**Storage Temperature**  $-30 \,^{\circ}\text{C} \text{ to } +60 \,^{\circ}\text{C} \, (-22 \,^{\circ}\text{F to } +140 \,^{\circ}\text{F})$ 

Cable Qualification Standards IEC 60794-1-2

EN50575 CPR Cable EuroClass Fire PerformanceDcaEN50575 CPR Cable EuroClass Smoke Ratings1aEN50575 CPR Cable EuroClass Droplets Ratingd0EN50575 CPR Cable EuroClass Acidity Ratinga1

Environmental Space Aerial | Drop | Ducted | Indoor/Outdoor

Flame Test Listing EN 50399

Flame Test Method | IEC 60332-1-2 | IEC 60754-2 | IEC 61034-2

Jacket UV Resistance UV stabilized

Water Penetration 24 h

Water Penetration Test Method IEC 60794-1 F5

**Environmental Test Specifications** 

**Temperature Cycle**  $-30 \,^{\circ}\text{C}$  to  $+60 \,^{\circ}\text{C}$  (-22  $^{\circ}\text{F}$  to  $+140 \,^{\circ}\text{F}$ )

**Temperature Cycle Test Method** IEC 60794-1-22 F1

Packaging and Weights

Cable weight 8.7 kg/km | 5.846 lb/kft

## Regulatory Compliance/Certifications

#### Agency Classification

CHINA-ROHS Below maximum concentration value

REACH-SVHC Compliant as per SVHC revision on www.commscope.com/ProductCompliance

ROHS Compliant UK-ROHS Compliant



#### \* Footnotes

**Operating Temperature** Specification applicable to non-terminated bulk fiber cable

**COMMSCOPE®**